

CME Getting Started Guide

Earn up to 10 AMA PRA Category 1 Credit™ while you learn

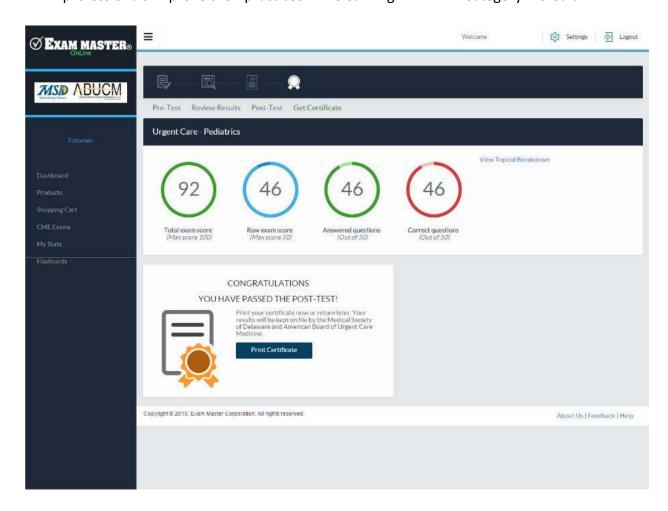
In partnership with

American Board of Urgent Care Medicine





Exam Master has partnered with the American Board of Urgent Care Medicine and the Medical Society of Delaware to provide a fast and effective CME program to help urgent care professionals improve their practices while earning AMA PRA Category 1 Credit™.



How to Access CME Program

Webpage/URL: https://urgentcarecme.myexammaster.com/login

Existing users of Exam Master Advantage (our retail resource):

Please create a new user account to access the CME program. You can register with the <u>same</u> <u>email address</u> used previously.



Existing users of Exam Master Online (available at institutions, hospitals, etc.):

Please create a new user account with a different email address from your institutional account.

All Users: Create a new user account (Click 'Not Registered Yet?').

Please fill out the registration form completely.

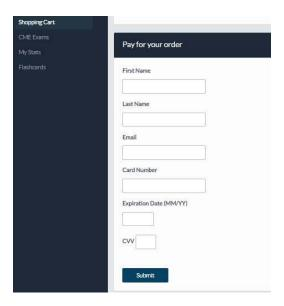
Select the Product(s) You Wish to Purchase



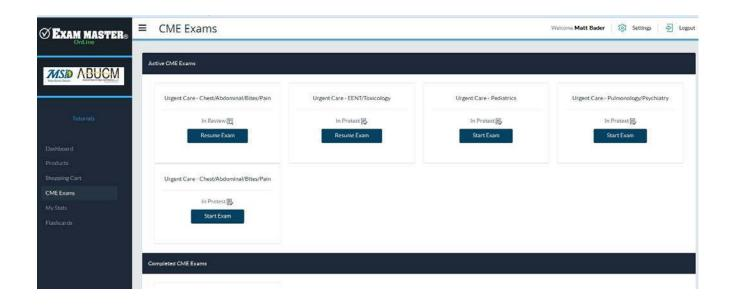
Verify Your Order



Complete Purchase Form



Click CME Exams to Get Started



Choose **Start Exam** for new purchase

Choose **Review Results** for an exam which was previously paused.

To complete the program you must do the following for each module/exam:

- 1. Take Pre-Test
- 2. Review results in Review Exam
- 3. Take Post-Test
- 4. Minimum score of 80% required to earn certificate
- 5. If less than 80% achieved, you can review incorrectly answered questions and then take the Post-Test again until you achieve an 80% or greater.

Note: A certificate can be earned for each exam module. It is not necessary to complete ALL exam modules in order to earn your certificate. You may pause an exam in test or review mode at any time.

Need Assistance?

Please contact customerservice@exammaster.com

Product Information: http://www.exammaster.com/cme/urgent-care-cme